

BEST-RITE^s It's A Better Board Resurfacing Products



- Save on installation costs!
- Installation is easy with self-adhesive backing!
- No extra adhesive or supplies required!

Best-Rite introduces a revolutionary installation process for skins. Skins are available with a self adhesive backing. Remove the protective sheet and mount the skin onto the existing board. Forget about glue, contact adhesives and delaminating problems. Porcelain skins are crafted from 24-gauge steel with a furnace fused chalkboard or markerboard surface.

PORCELAIN STEEL CHALKBOARD SKINS

STOCK#	HEIGHT	LENGTHS	COLOR	WEIGHT	PRICE
1105	4'	4' 6' 8' 10' 12'	Green / Black	2.25 lbs	\$10.15
Ship in 2 v	4 veeks.	4 0 0 10 12	Green / Black		310.1


Price per square foot based on standard sizes.

PORCELAIN STEEL MARKERBOARD SKINS

STOCK#	HEIGHT	LENGTHS	COLOR	WEIGHT	PRICE
2085	4'	4' 6' 8' 10' 12'	Off white	2.25 lbs	\$10.15
80-TM Cov	er bar / price		\$6.05		
Ship in 2 w	eeks.				

Price per square foot based on standard sizes.






Cover bar is powder coated to allow writing and erasing capabilities.

Durable porcelain coated steel is also magnetic.


Polyfilm coating protects your new surface during the shipment.




1 Measure the board surface area accurately.



Selling Nationwide ahutton@ahutton.com (860) 632-2026 Fax: (860) 632-2028 www.ahutton.com









Spray a solution of alcohol and water on the surface to lubricate and retard the adhesive.



4 Peel away the protective backing, align the skin then apply a section at a time.





5 Apply pressure with a roller over the entire surface.